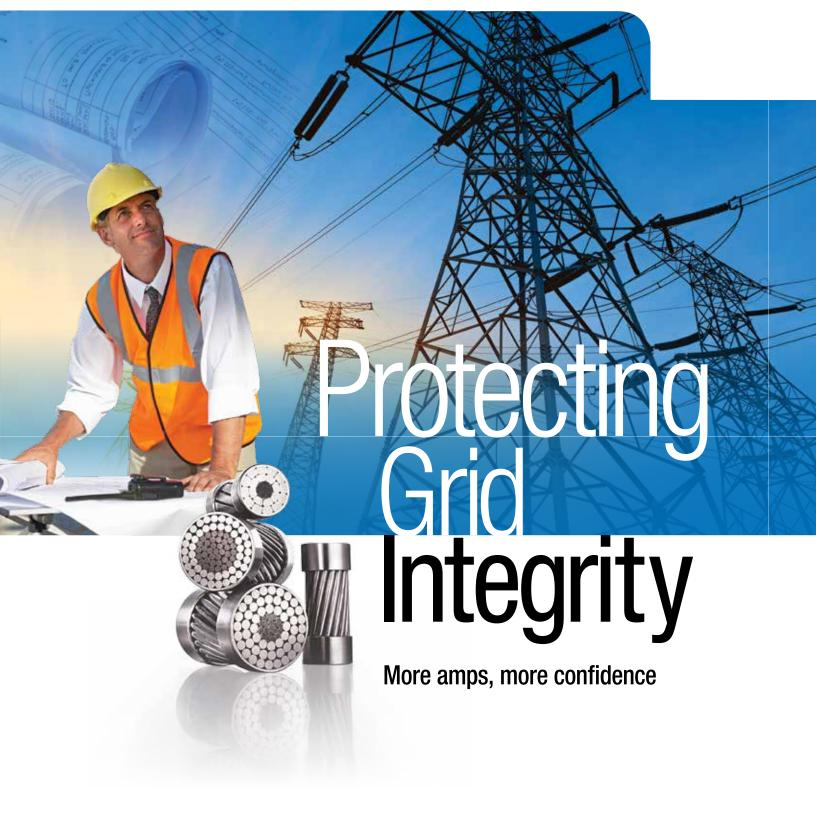
3M[™]Aluminum Conductor Composite Reinforced (ACCR) High-capacity transmission conductor

Metric Units





In today's complex world, protecting grid integrity is a growing challenge. Aging infrastructure is burdened with changing power flows as renewable generation is integrated and traditional sources are retired. All of this is happening amid growing environmental and regulatory concerns. 3M offers a fast and potentially cost-saving way to increase capacity, achieve greater clearances and meet today's strict reliability standards – helping you keep the lights on for years to come.

Now you have

Advanced technology to protect your grid

To learn more about 3M[™] ACCR, NERC reliability standards, and managing grid integrity in a changing world, download our white papers at 3M.com/accr To help solve today's toughest transmission challenges, 3M developed an advanced, high-capacity overhead transmission conductor: **3M™ ACCR (Aluminum Conductor Composite Reinforced)**. It is engineered to maximize the capacity of existing lines, helping you provide a more robust and flexible grid. Reconductoring with 3M[™] ACCR can help you alleviate the scheduling, budgetary and regulatory risks of upgrading lines in areas with dense populations, strict permitting requirements or limited land availability.

3M ACCR is designed to replace ACSR or ACSS on existing structures at the same tensions and clearances, giving you up to twice the ampacity without the risks of a major construction project. Your line can be back in service fast, within budget, and with minimal community and environmental impacts. And 3M ACCR has proven its reliability in installations around the world – so you can be confident in the integrity of your transmission lines, even in challenging environments.

Maximize the value of your grid

Running more amps on existing structures can reduce ratepayer impacts from major upgrade projects while delivering more value to shareholders from existing assets. Upgrading with 3M ACCR can also help relieve transmission constraints, simplify compliance with regulatory standards, enhance reliability and provide a robust system to support your advanced grid investments.

Most importantly, 3M ACCR's dependable operation helps protect the integrity of your grid - for long-term value you can count on.



What is 3M ACCR?

This high-capacity transmission conductor has a high-strength, lightweight aluminum matrix core. The outer, current-carrying strands are composed of a hardened aluminum-zirconium alloy. 3M ACCR's core and outer wires are both helically stranded for greater strength and conductivity.

3M ACCR is similar in construction and dimensions to ACSR. 3M ACCR, however, has a higher strengthto-weight ratio and lower thermal expansion than comparably sized steel core conductors – so it is lighter and sags less, even at higher operating temperatures. This in turn allows higher ampacities at equivalent tensions and clearances. 3M ACCR retains its performance over decades of high temperature use and is stable in a wide range of environmental conditions.

Core Property Comparison: ACCR vs. ACSR/ACSS

Conductor Core Material	3M™ ACCR Aluminum Matrix	ACSR/ACSS Steel
Strength (MPa)	1,378	1,275
Density (g/cm ³)	3.29	7.8
Strength/Density	419	163
Coefficient of Thermal Expansion $(10^{-6})^{\circ}C)$	6.3	12.1

Inside the technology

3M[™]Aluminum Matrix Core



 $3M^{\rm m}$ ACCR's high-strength, lightweight core is a fiber-reinforced metal matrix, and contains no polymers or plastics.

The aluminum-zirconium outer wires can be heated to high temperatures without softening (annealing). This allows 3M[™] ACCR to retain its strength after high temperature operations.

More amps — More a

Case in point:

A customer serving a major U.S. city upgraded with 3M[™] ACCR when, just 4 years after an ACSS upgrade, the line could no longer meet the capacity need.

Case in point:

3M[™] ACCR is successfully operating in the extreme environments of Siberia and the Hawaiian coast; the heavily populated cities of Shanghai and Washington, D.C.; and the environmentally sensitive Minnesota River Valley and Brazil's Paraná River.

See the installation videos at www.3M.com/accr or at ACCR-YouTube

Maximum ampacity with less sag

Compared to the same diameter steel core conductor, 3M[™] ACCR can offer:

- Up to 2 times the ampacity or more
- Less thermal expansion, for less sag at high energy levels
- Higher strength-to-weight ratio
- Operating temperatures up to 210°C continuous and 240°C emergency* *Emergency operating temperature for up to 1,000 hours cumulative.

Long-term reliability

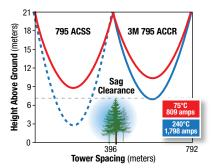
With 3M ACCR, you make no compromises on your tension and clearance standards. Its reliability has been demonstrated around the world, with:

- Large capacity increases at the same clearances, tensions and mechanical loads
- · Corrosion resistance without coatings or barriers around the core
- Durability similar to ACSR, even when operated at high temperatures over long periods in extreme environments
- Over a decade of successful, reliable operations

Fast and easy to use

3M ACCR was designed as a replacement for ACSR and ACSS to quickly and dramatically increase capacity on existing structures – while minimizing lengthy construction and permitting processes. Core stranding, hardware and construction procedures are similar to those for ACSR and are familiar to installers. And with shorter installation times, ACCR can help you get back to service more quickly.

3M[™] ACCR significantly increases ampacity without increasing sag



Actual performance may vary depending on a number of variables. The example above assumes ACSS and 3M[™] ACCR with a 396 m. ruling span under the following conditions:

Initial Tension of 2,974 kg at 15°C, maximum loading at 30°F, no ice and 5.4 kg. of wind; and

Ambient Conditions of 35°C, 0.6 m/s perpendicular wind, 0.5 emissivity and 0.5 solar absorption.



Lower total project cost

By eliminating the need for expensive new towers, land acquisitions and other factors, upgrading with 3M ACCR can offer substantial savings over ACSR and ACSS - even at a higher conductor cost-per-mile. For many thermal upgrades, ACCR can give you the high-performance, cost-effective solution you've been looking for.

3M ACCR Upgrade Cost Comparison Example (Project Cost Per Line Mile)

	Build Parallel Double Circuit Line with ACSS	Upgrade to Double Circuit, Double Bundled with ACSS	Upgrade Double Circuit with 3M ACCR
Conductor ¹	126,000	234,000	584,000
Stringing	126,000	251,000	126,000
Structures ²	1,150,000	916,000	81,000
Substation Work	335,000	108,000	0
Development ³	357,000	287,000	108,000
Total	2,094,000	1,796,000	899,000
Construction Time	2 to 5 years	Up to 2 years	4 months during low demand periods
Cost Savings of 3M ACCR	\$1,197,605	\$898,204	

Based on costs from U.S. utility projects and represents U.S. costs only.

¹ Includes conductor plus installation accessories.

² Includes structures, foundations and labor.
³ All costs up to start of construction – engineering, land, permitting, procurement, etc.

Commitment to quality

3M ACCR and its accessories have been rigorously tested and verified to ASTM, IEEE and ANSI specifications, both in the laboratory and in the field. Test conditions included extreme temperatures, heavy icing, heavy loading and corrosive atmospheres. In all cases, 3M ACCR performed up to specifications and showed that the design coefficients accurately predict performance in the field.

To view our complete library of field tests, organized by both conductor size and test subject, visit our website at **www.3M.com/accr**.

Case in point:

In the Southwest U.S., a customer reduced their construction outage by 80% using 3M[™] ACCR instead of building a parallel line. The project took 4 months, instead of the estimated 20.

Case in point:

A 3M customer analyzed three options – building a new, parallel double circuit line; upgrading the existing double circuit line to double circuit, double bundled; and upgrading the existing line with 3M[™] ACCR. Because of the substantial cost and time savings, they met their capacity requirements by reconductoring with ACCR.

Solve your toughes

Case in point:

In the U.S. Northwest, ACSR 1780 kcmil running from a generating plant was replaced with a smaller 3M[™] ACCR 675 TW that runs frequently at high loads with no operational problems or performance changes.

Case in point:

In a major downtown area, a critical line was upgraded through neighborhoods with many underbuilds. 3M[™] ACCR was installed quickly, without disrupting homes or businesses.

Case in point:

An installation in Minnesota crossed a protected wetland using existing infrastructure and without heavy construction equipment.

Case in point:

A water crossing in Brazil was installed in just 6 days, compared to the time that would have been required to replace towers and foundations set in the river.

Tackle the toughest jobs with confidence using 3M[™] ACCR!

Changing clearance requirements

NERC reliability standards and clearance requirements over highways, railroads or other shipping lanes may require upgrades. 3M ACCR can provide more capacity with no change in wire diameter or tower load, and often with reduced tension. Because 3M ACCR sags less, line clearances can be significantly improved while delivering the same or greater power, even at high temperatures.

Densely populated or underbuilt areas

In areas that are densely populated, upgrading with 3M[™] ACCR can increase capacity by reusing existing structures with less disruption to the community, and without needing to site new structures. Transmission lines can also be upgraded without having to impact distribution lines underbuilt on the same structures, which means less expense and system disruption.

Environmentally sensitive areas

Transmission lines through environmentally sensitive areas require extensive and lengthy reviews and debate before approval. Upgrading with 3M ACCR allows existing structures to be used, avoiding or simplifying those reviews. The appearance of the line does not change.

Short timelines

3M ACCR can help you avoid construction projects, with their long lead times and permitting delays. Your project could be done faster, relieving constraints and getting the power flowing in record time.

transmission challenges

Long spans/river crossings

Rivers and gorges are among the most difficult challenges, because it may not be possible to put a tower in the middle of the water or to change out existing towers for taller ones. The low sag, high strength and low weight of 3M ACCR can allow longer spans while giving you the capacity increase you need and maintaining or improving clearance and mechanical loads on the existing structures.

Heavy ice or wind loads

A high strength-to-weight ratio and modulus make 3M ACCR ideal for areas that experience high mechanical loads such as icing. In some cases, a smaller conductor can be used, reducing the conductor profile and mechanical loads during major wind and ice events. 3M ACCR can increase reliability during demanding loading conditions.

Corrosive environments

Because both the wire and the core are made from aluminum, 3M ACCR is resistant to corrosive environments such as high-pollution areas or the damp, salty air near seashores. Unlike steel- or carbon-polymer-core conductors, no special coating is required to avoid chemical interaction between the core and the conductor.

Case in point:

3M[™] ACCR was used in two 230 kV Canadian installations to cross sensitive waterways. The longest span stretched 5,800 feet (1.7 km) between towers; only existing structures were used.

Case in point:

An installation near Fargo, North Dakota has undergone severe wind and icing conditions with no failures, damage to the conductor, or unexpected changes in sag to date.

Case in point:

An installation in Hawaii has been exposed to one of the most corrosive environments in the world for 11 years, with no corrosion problems.

Watch a video on the Hawaii field test online at 3M.com/accr or at ACCR-YouTube.

3M[™] ACCR Round-wire Typical Properties

Strong, lightweight, high capacity conductor

3M[™] ACCR conductor is available in a round-wire construction composed of a multi-strand, aluminum-matrix core surrounded by aluminum-zirconium outer wires that are round in shape.

Round-wire, the most commonly used transmission conductor construction, frequently offers the largest capacity increase because of its low weight. This allows it to operate at high temperatures with less sag than steel core conductors and other types of construction, such as trapwire or compact conductors.

Physical Properties	Unit	Ostrich 300	Linnet 336	Hawk 477	Dove 557
Designation		ACCR_297-T16	ACCR_340-T16	ACCR_470-T16	ACCR_573-T16
Stranding		26/7	26/7	26/7	26/7
Diameter					
Individual Core Wire	mm	2.1	2.3	2.7	2.9
Individual Aluminum Wire	mm	2.7	2.9	3.4	3.8
Total Core	mm	6.3	6.8	8.0	8.8
Total Conductor	mm	17.2	18.4	21.6	23.9
Area					
Aluminum	mm ²	150	172	238	291
Total Area	mm ²	175	200	277	338
Weight					
Core	N/m	0.835	0.954	1.314	1.599
Aluminum	N/m	4.079	4.668	6.464	7.881
Total Weight	N/m	4.914	5.621	7.778	9.480
Strength	N	53,823	61,830	85,406	102,754
Thermal Elongation					
Core	10 ⁻⁶ /°C	6.3	6.3	6.3	6.3
Aluminum	10 ⁻⁶ /°C	23.0	23.0	23.0	23.0
Total Conductor	10 ⁻⁶ /°C	16.7	16.7	16.7	16.7
Heat Capacity					
Core	W-sec/m-C	71	82	116	141
Aluminum	W-sec/m-C	398	455	629	767

Electrical Properties					
Resistance					
DC @ 20°C	ohms/km	0.1826	0.1596	0.1153	0.0945
AC @ 25°C	ohms/km	0.1867	0.1632	0.1181	0.0971
AC @ 50°C	ohms/km	0.2051	0.1793	0.1297	0.1066
AC @ 75°C	ohms/km	0.2235	0.1954	0.1413	0.1161
AC @ 100°C	ohms/km	0.2419	0.2115	0.1529	0.1256
AC @ 210°C	ohms/km	0.3231	0.2823	0.2041	0.1675
AC @ 240°C*	ohms/km	0.3452	0.3017	0.2180	0.1789
Geometric Mean Radius	mm	6.97	7.46	8.78	9.69
Reactance (0.3048 m spacing, 60hz)					
Inductive Xa	ohms/km	0.2848	0.2797	0.2675	0.2600
Capacitive X'a	Mohms-km	0.1704	0.1671	0.1594	0.1546
Ampacity					
210°C	amps	864	944	1169	1332
240°C	amps	926	1012	1255	1432


IEEE Std. 738-2006 method of calculation Air temperature is 40° C Wind speed is 0.6 m/s Angle between wind and conductor is 90°

Conductor elevation above sea level is 0 m Solar radiation measured at 1000 watts/m² Emissivity is 0.5 and solar absorptivity is 0.5



ke 795 Curlew 1033	Grosbeak 636
_824-T16 ACCR_1036-T13	ACCR_656-T16
6/19 54/19	26/19
2.1 2.1	1.9
4.5 3.5	4.0
0.6 10.6	9.4
28.6 31.7	25.5
418 525	332
184 591	385
239 2.239	1.784
.333 14.308	9.011
.571 16.547	10.795
3,233 158,357	113,874
	,
6.3 6.3	6.3
	23.0
6.5 17.1	16.5
198 199	157
	877
6.3 23.0 17.1 199	6.3 23.0 16.5 198 1,102

0.0828	0.0659	0.0534	0.0450	0.0414	0.0350
0.0852	0.0680	0.0556	0.0474	0.0438	0.0376
0.0935	0.0746	0.0609	0.0519	0.0478	0.0410
0.1018	0.0812	0.0662	0.0563	0.0519	0.0444
0.1101	0.0878	0.0715	0.0608	0.0560	0.0478
0.1468	0.1169	0.0950	0.0805	0.0742	0.0630
0.1568	0.1249	0.1015	0.0859	0.0791	0.0671
10.37	11.62	12.82	13.80	14.55	15.66
0.2549	0.2463	0.2389	0.2334	0.2294	0.2238
0.1514	0.1460	0.1412	0.1374	0.1352	0.1313
1454	1691	1939	2162	2289	2551
1563	1821	2089	2332	2470	2756



Physical Properties	Unit	Hawk 477TW	Calumet	Oswego	Wabash
Diameter Equivalent Roundwire			Hawk	Dove	Grosbeak
Designation		ACCR-TW_477-T16	ACCR-TW_565-T17	ACCR-TW_665-T16	ACCR-TW_763-T17
Stranding		18/7	20/7	20/19	20/19
Diameter					
Individual Core Wire	mm	2.7	2.9	1.9	2.1
Individual Aluminum Wire	mm	N/A	N/A	N/A	N/A
Total Core	mm	8.0	8.8	9.4	10.6
Total Conductor	mm	20.0	21.9	23.3	25.1
Area					
Aluminum	mm ²	242	286	337	387
Total Area	mm ²	281	334	390	453
Weight					
Core	N/m	1.319	1.604	1.790	2.246
Aluminum	N/m	6.533	7.738	9.107	10.449
Total Weight	N/m	7.851	9.342	10.898	12.696
Strength	N	85,148	102,535	115,017	139,090
Thermal Elongation					
Core	10 ⁻⁶ /°C	6.3	6.3	6.3	6.3
Aluminum	10 ⁻⁶ /°C	23.0	23.0	23.0	23.0
Total Conductor	10 ⁻⁶ /°C	16.8	16.6	16.5	16.2
Heat Capacity					
Core	W-sec/m-C	115	141	157	198
Aluminum	W-sec/m-C	636	753	887	1,017

Conductor Electrical Properties					
Resistance					
DC @ 20°C	ohms/km	0.1134	0.0955	0.0814	0.0705
AC @ 25°C	ohms/km	0.1162	0.0981	0.0838	0.0727
AC @ 50°C	ohms/km	0.1276	0.1077	0.0920	0.0798
AC @ 75°C	ohms/km	0.1391	0.1173	0.1002	0.0869
AC @ 100°C	ohms/km	0.1505	0.1269	0.1083	0.0939
AC @ 210°C	ohms/km	0.2008	0.1693	0.1444	0.1252
AC @ 240°C*	ohms/km	0.2145	0.1808	0.1543	0.1337
Geometric Mean Radius	mm	8.15	8.87	9.48	10.29
Reactance (0.3048 m spacing, 60hz)					
Inductive Xa	ohms/km	0.2730	0.2666	0.2617	0.2555
Capacitive X'a	Mohms-km	0.1630	0.1589	0.1558	0.1522
Ampacity					
210°C	amps	1150	1288	1424	1566
240°C	amps	1234	1383	1530	1684

IEEE Std. 738-2006 method of calculation Air temperature is 40°C Wind speed is 0.6 m/s Angle between wind and conductor is 90°

Conductor elevation above sea level is 0 m Solar radiation measured at 1000 watts/m² Emissivity is 0.5 and solar absorptivity is 0.5 $\,$

3M[™] ACCR Trapwire Typical Properties

Higher conductivity in higher amp applications

3M brings its reputation for reliability to trapwire conductors, offering a full line with diameters comparable to standard conductors.

Trapwire designs replace the round outer wires of the conductor with trapezoidal-shaped wires, in order to maximize the amount of current-carrying aluminum within the same total diameter. The result is an increase in conductivity that may reduce resistive losses on the line. Work with your 3M representative to choose the best solution for your application, considering your capacity needs and the characteristics of your specific project.

Suwanee	Curlew 1033 TW	Hudson	Pecos	Cumberland
Drake		Cardinal	Martin	Falcon
ACCR-TW_958-T16	ACCR-TW_1033-T13	ACCR-TW_1158-T13	ACCR-TW_1622-T13	ACCR-TW_1927-T13
24/19	20/19	24/19	38/19	38/19
2.3	2.1	2.3	2.4	2.7
N/A	N/A	N/A	N/A	N/A
11.3	10.6	11.3	13.3	14.7
27.9	28.7	30.4	35.8	39.4
485	523	587	822	976
562	590	663	927	1105
2.568	2.246	2.568	3.545	4.315
13.120	14.147	15.859	22.344	26.545
15.687	16.393	18.426	25.889	30.861
164,947	158,706	179,658	247,420	296,904
			,	
6.3	6.3	6.3	6.3	6.3
23.0	23.0	23.0	23.0	23.0
16.5	17.3	17.3	17.1	17.0
226	198	226	314	383
1,277	1,377	1,543	2,172	2,579

0.0565	0.0531	0.0473	0.0340	0.0286
0.0586	0.0553	0.0495	0.0363	0.0310
0.0643	0.0605	0.0541	0.0396	0.0337
0.0699	0.0658	0.0588	0.0429	0.0365
0.0756	0.0711	0.0636	0.0462	0.0393
0.1005	0.0945	0.0844	0.0611	0.0516
0.1074	0.1009	0.0901	0.0651	0.0550
11.26	11.47	12.08	14.25	15.66
0.2487	0.2473	0.2434	0.2309	0.2238
0.1472	0.1458	0.1431	0.1353	0.1308
1808	1883	2031	2519	2821
1946	2027	2187	2719	3048



Expert technical support

From the lab to the field, 3M's global technical resources are working to help your project run smoothly from start to finish. Our highly gualified and experienced technical team can help you find the best solution for your unique application, providing assistance in:

- Balancing capacity, efficiency, mechanical, clearance, economic and environmental objectives
- Evaluating line characteristics to define the right mix of conductor and accessories
- Comparing options in PLS-CADD[™], SAG10[™] and other design software
- Supporting your installation crew with training and consultation

For more information, contact our technical team at 800-364-3577 or accr@mmm.com, or visit our website at www.3M.com/accr.

TECHNICAL INFORMATION AND DATA; PRODUCT USE. Technical information and data, recommendations, and other statements provided by 3M are based on information, tests, or experience which 3M believes to be reliable, but the accuracy or completeness of such information is not guaranteed. Before use, Buyer must evaluate and determine whether the 3M product is suitable and appropriate for a particular use and intended application.

WARRANTY AND LIMITED REMEDY. Unless stated otherwise in 3M's product literature, packaging inserts or product packaging for individual products, 3M warrants that each 3M product meets the applicable specifications at the time 3M ships the product. Individual products may have additional or different warranties as stated on product literature, package inserts or product packages. 3M MAKES NO OTHER WARRANTIES, EXPRESS OR IMPLIED, INCLUDING, BUT NOT LIMITED TO, ANY IMPLIED WARRANTY OF MERCHANTABILITY OR FITNESS FOR A PARTICULAR PURPOSE OR ANY IMPLIED WARRANTY ARISING OUT OF A COURSE OF DEALING, CUSTOM OR USAGE OF TRADE.



Electrical Markets Division 3M High Capacity Conductors 3M Center, Building 251-2A-39 St. Paul, MN 55144-1000 Phone: 800-364-3577 Fax: 651-736-0431 www.3M.com/ACCR

Please recycle. Printed in USA. Issued: 2/14 © 3M 2014. All rights reserved. 9769HB 80-6016-0280-0

PLS-CADD is a trademark of Power Line Systems. Inc. SAG10 is a trademark of Southwire Company. 3M is a trademark of 3M Company. Used under license by 3M subsidiaries and affiliates. All other trademarks herein are the property of their respective owners.