

Case Study: 3M™ Clarity™ Aligners

## Class III open bite with skeletal asymmetry (surgery was declined).

**Age:** 41

**Total number of aligners:** 50 (dual arch)

Wear interval: Weekly

**Treatment time:** 16 months



Initial



Final



Face at rest

**Profile at rest** 









Face smiling

Occlusal – maxillary



Occlusal – mandibular



Initial **Final** Retracted buccal - right Retracted anterior biting Retracted buccal - left

## Tx design – Initial











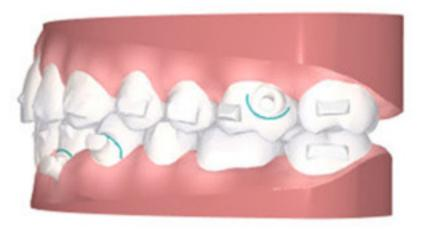


Movements ^

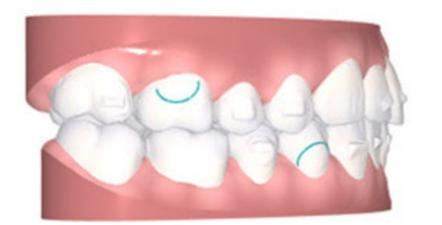
Simulated gingiva, root and tooth movements. Actual clinical results may vary.



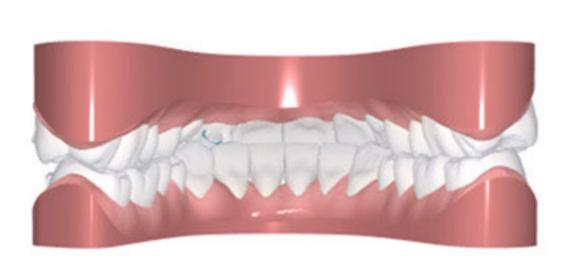
## Tx design – Final







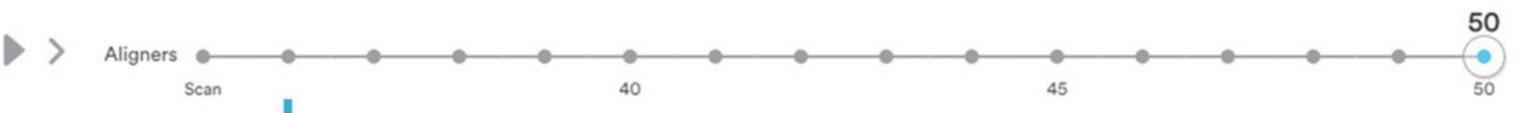






Movements ^

Simulated gingiva, root and tooth movements. Actual clinical results may vary.



Compare Stages



## Learn more at 3M.com/ClarityCasesAU and 3M.com/ClarityCasesNZ