

Case Study: 3M[™] Clarity[™] Aligners

Crossbite correction

Age: 72

Chief concern: Biting lower lip and uncomfortable

Case diagnostics: Class I occlusion, moderate crowding lower arch and mild crowding on the upper arch. Crossbite on upper and lower right canine, 1st and 2nd premolars (4s, 5s, 6s). Midline deviation with the lower midline off 2 mm on the lower right. Lower left 1st molar (6) is an implant.

Total number of aligners: 56 (1-40 Initial Tx), (41-48 Refinement 1), (49-56 Refinement 2)

Wear interval: 7 days

Treatment time: 15 months

Profile at rest

Face at rest


Face smiling

Case courtesy of: Dr. Darin Iverson Arlington, VA – USA

Initial

Final



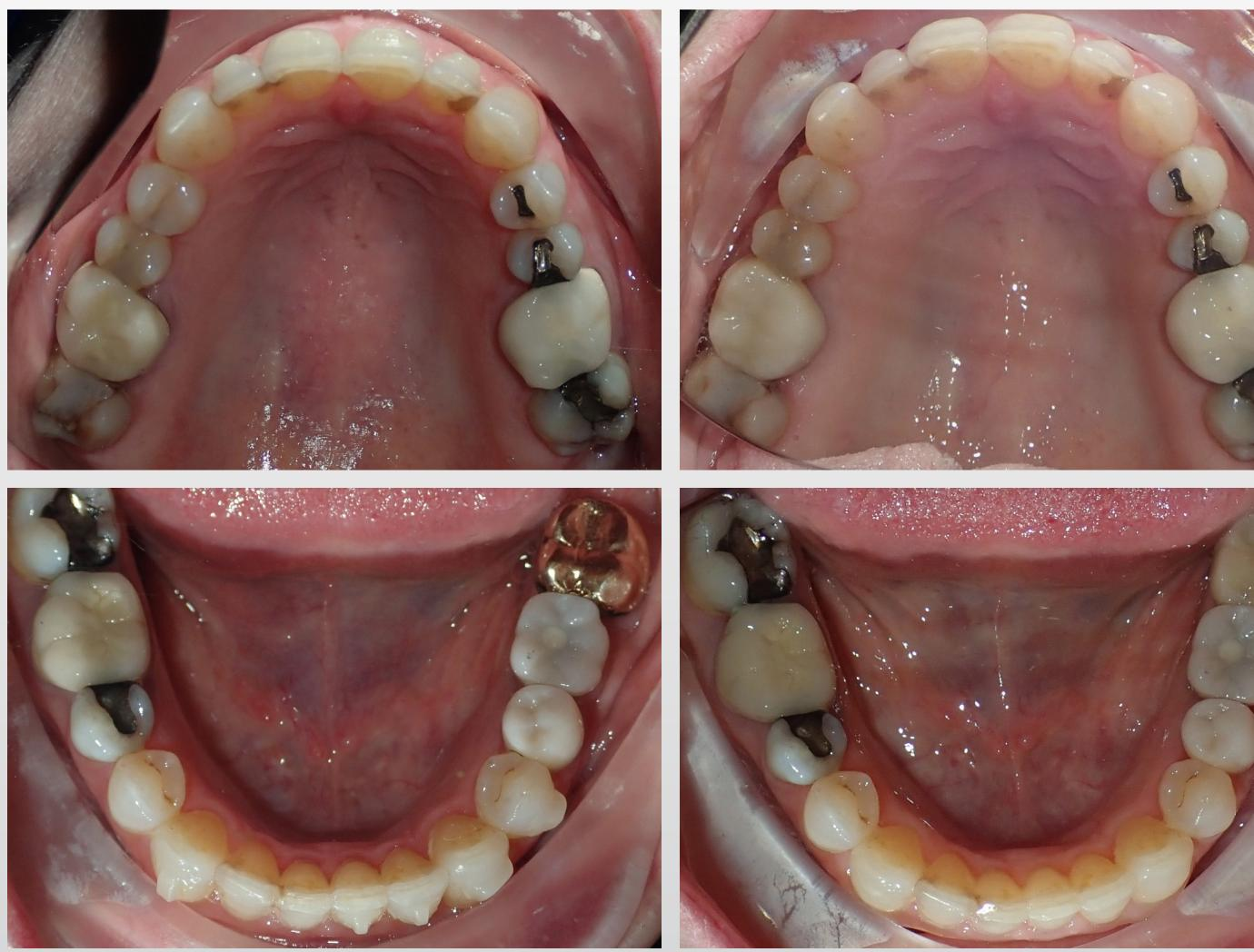






Initial

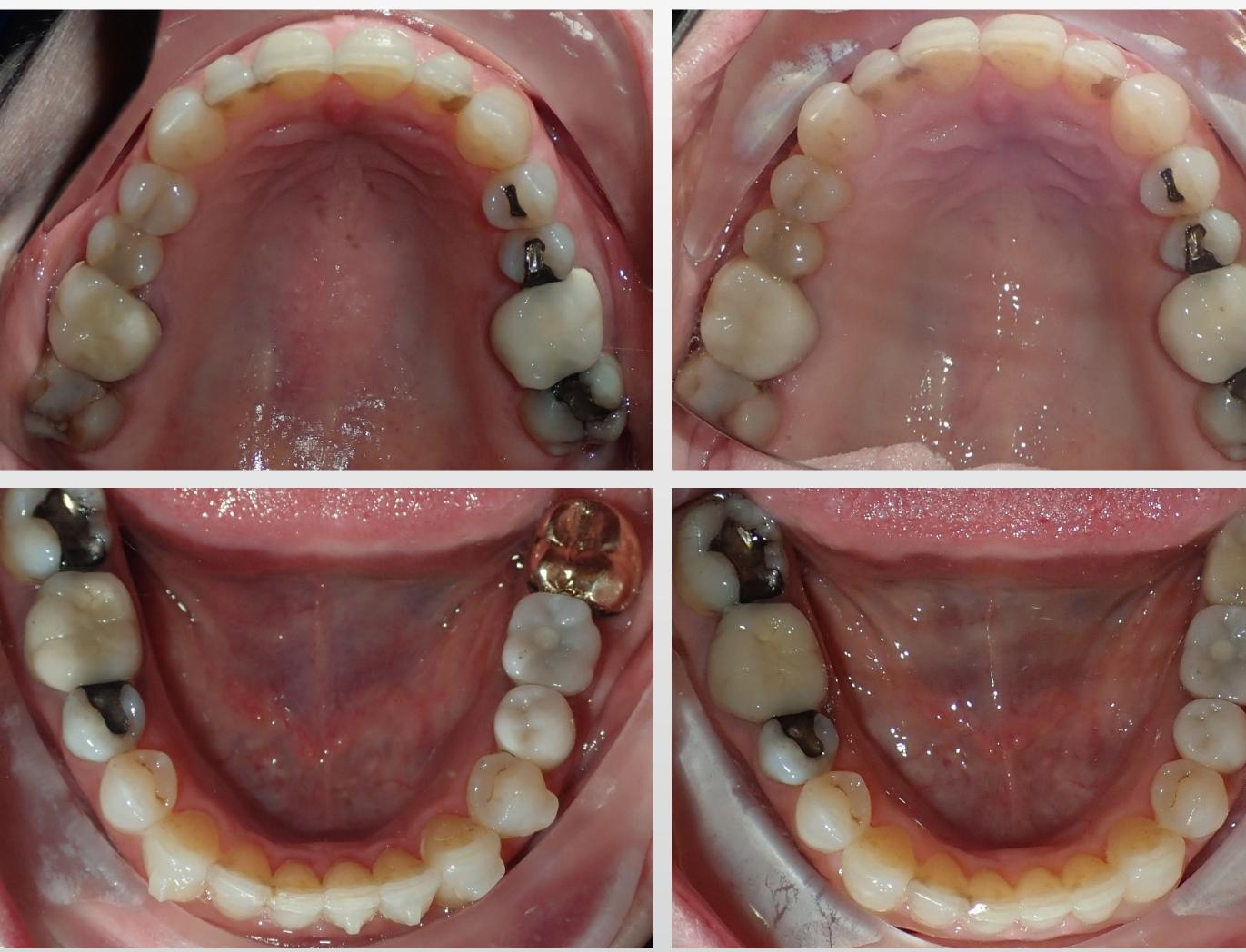
Progress - 11.5 months











Final





Retracted buccal – right

Retracted

anterior

biting

Retracted buccal – left









Progress - 11.5 months



Final





Panoramic radiograph





Initial

Final

Tx Design Video

Treatment Plan Attachment Strategy Key Movements Summary of Final Results

Best Fit Overlay

