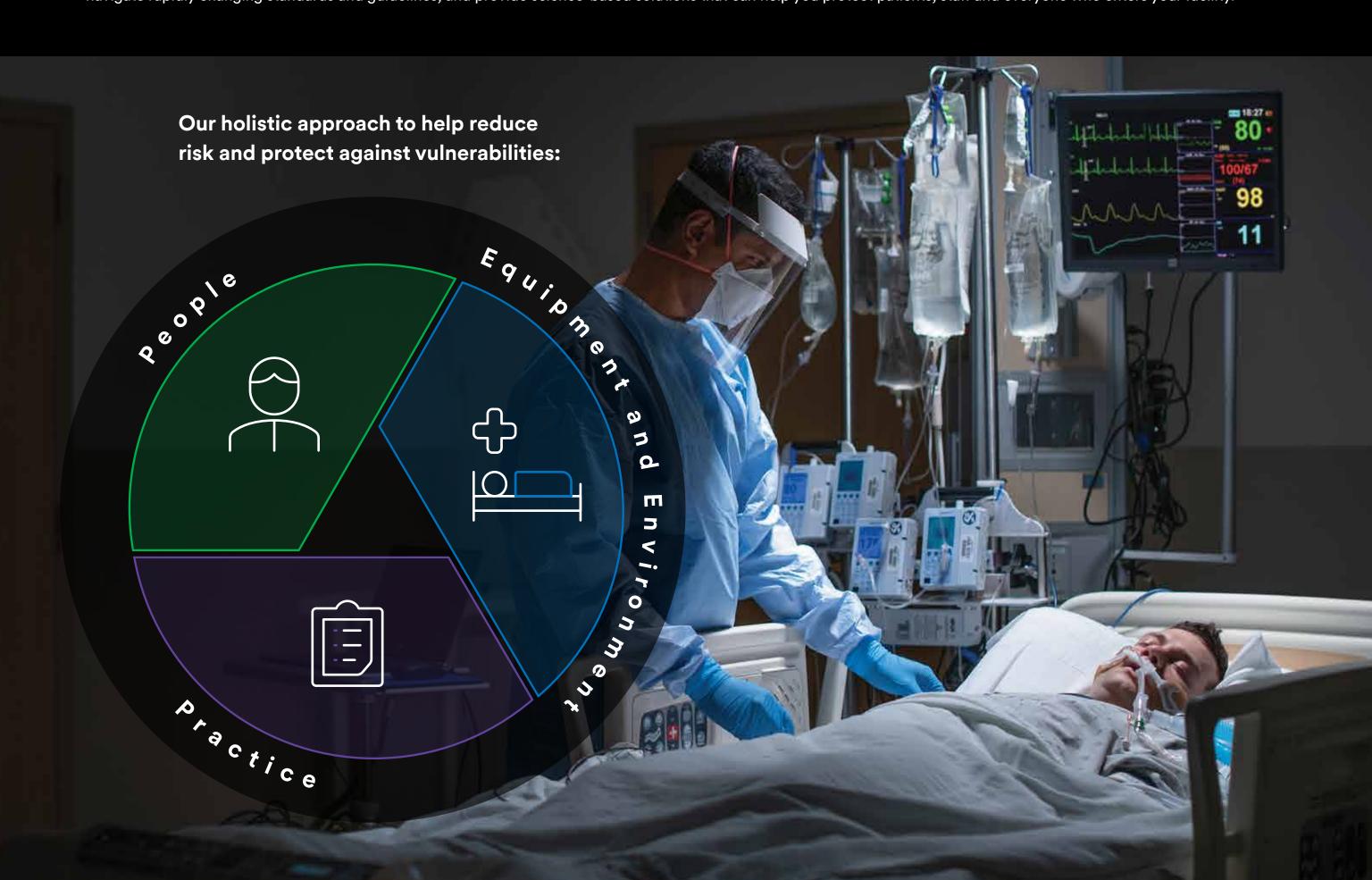


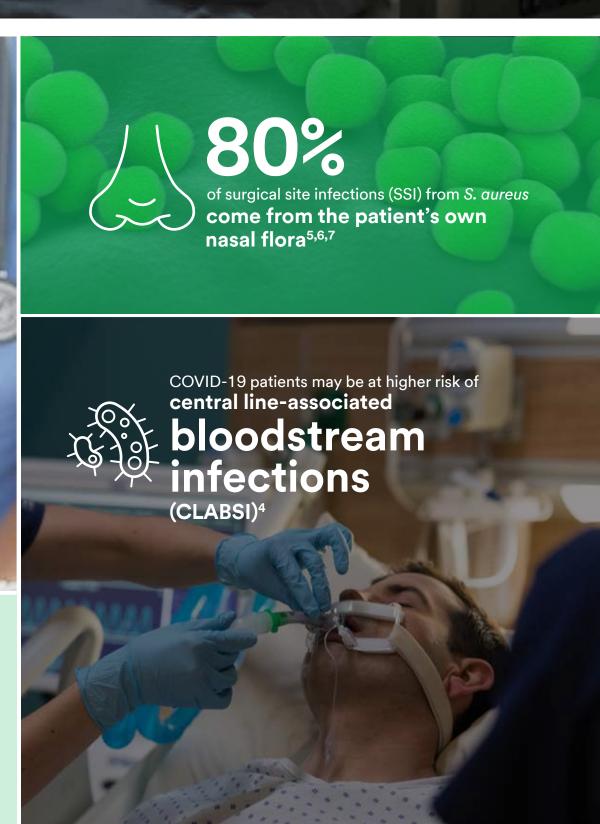
## Improving patient outcomes at every touchpoint.

As you adapt to shifting infection prevention priorities, we're here to help every step of the way.

Every day, you step up. You strive to reduce the risk of healthcare-acquired infections (HAIs), cross-contamination and transmission of viruses and bacteria in your facility. And as your committed partner, we're right here with you, helping you respond to ongoing challenges. We can help you identify and reduce infection and transmission risks, navigate rapidly changing standards and guidelines, and provide science-based solutions that can help you protect patients, staff and everyone who enters your facility.







We can help reduce the risk of person-to-person transmission.

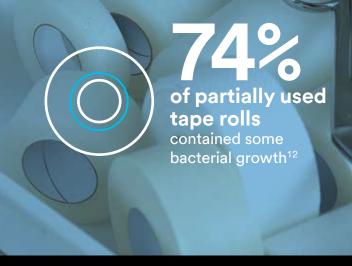
BSI Risk Reduction | Hand Hygiene | Nasal Decolonization | Respiratory Protection IV Securement | Skin Protection

## Equipment and Environment

Reduce the risk of contamination and transmission in high-risk care areas and from multi-patient use instruments and devices.







million surgical procedures compromised Approximately 27 million surgical procedures are performed in the U.S. each year, with up to five percent resulting in surgical site infections<sup>13</sup>

We can help reduce the risk of crosscontamination throughout your facility.\*

Surface Monitoring | Floor and Surface Cleaning and Disinfection

Sterilization Monitoring | Single-Use and Single-Patient Use Solutions

## **Practice**

protocols and training staff on guidelines and best practices. As your trusted partner, 3M offers resources you

Reduce the risk of infection by incorporating evidence-based



need to drive change at your facility every step of the way. Our <u>3M™ Peak™ Clinical Outcomes</u> Program is designed to support you in each of the following areas, with a focus on your unique needs and challenges:



Identify the areas where you have the biggest opportunity to drive impact at your facility.



Learn about industry best practices, clinical evidence and new ways to improve outcomes.



approaches.

a variety of tools and

Maintain Maintain the progress you've made and continue to keep staff well educated and engaged.



- ► Empower you to drive compliance ► Streamline the auditing process
- ► Provide customized guidance and feedback ► Help define success

**Temperature Management Perioperative Care Sterilization Monitoring** 

IV Care and Maintenance

Learn how we can help support your infection prevention initiatives at 3M.com/infectionprevention.

You're not alone—3M stands alongside you with science-based solutions and evidence-based protocols to help you win the fight against infection.

- ScheithauerS, LewalterK, SchröderJ, Koch A, HäfnerH, KrizanovicV, NowickiK, HilgersRD, LemmenSW. Reduction of central venous line-associated bloodstream infection rates by using a chlorhexidine-containing dressing. Infection. 2014; 42(1): 155-159.
- 2 Allegranzi B., Sax H., Pittet D. Hand hygiene and healthcare system change within multi-modal promotion: a narrative review. J Hosp Infect. 2013; 83: 3 CDC Vitalsignsmaking health care safer: Reducing bloodstream infections. Centers for Disease Control and Prevention Web site. https://www.cdc.gov/vitalsigns/pdf/2011-03-vitalsigns.pdf Published March, 2011. Accessed June 18, 2017.
- 4 McMullen K, Smith A, Rebmann T. Impact of SARS-CoV-2 on Hospital Acquired Infection Rates in the United States: Predictions and Early Results. American Journal of Infection Control. Available online 2 July 2020. 5 Perl TM, Cullen JJ, Wenzel RP, et al. Intranasal mup. to prevent postoperative Staphylococcus aureus infections. N Engl J Med. 2002;346:1871-1877.
- 6 Kalmeijer MD, van Nieuwland-Bollen E, Bogaers-Hofman D, deBaere GAJ, Kluytmans JAJW. Nasal carriage of Staphylococcus aureus is a major risk factor for surgical-site infections in orthopedic surgery. Infect Control Hosp Epidemiol. 2000;21:319-323. 7 Kluytmans JAJW, Mouton JW, Ijzerman EPF, et al. Nasal carriage of Staphylococcus aureus as a major risk factor for wound infections after cardiac
- 8 van Doremalen N, Bushmaker T, Morris DH, Holbrook MG, Gamble A, Williamson BN, Tamin A, Harcourt JL, Thornburg N, Gerber SI, Lloyd-Smith JO, de Wit E, Munster VJ; Aerosol and Surface Stability of SARS-CoV-2 as Compared with SARS-CoV-1.; N Engl J Med. 2020 Mar 17. Cleaning Hospital Room Surfaces to Prevent Health Care-Associated Infections: A Technical Brief; Jennifer H. Han, MD, MSCE \*; Nancy Sullivan, BA \*; Brian F. Leas, MS,
- MA \*; David A. Pegues, MD; Janice L. Kaczmarek, MS; Craig A. Umscheid, MD, MSCE; Ann Intern Med. 2015;163(8):598-607. 10 Sitzlar, B., Deshpande, A., Fertelli, D., Kundrapu, S., Sethi, A., & Donskey, C. Sitzlar, B., Deshpande, A., Fertelli, D., Kundrapu, S., Sethi, A., Donskey, C. An environmental disinfection odyssey: Evaluation of sequential interventions to improve disinfection of clostridium difficile isolation rooms. The role of the environment in Infection Prevention May 2013. Infection Control and Hospital Epidemiology 34(4):459-465.
- 11 O'Flaherty N, Fenelon L. The stethoscope and healthcare-associated infection: a snake in the grass or innocent bystander? The Journal of Hospital Infection.

12 McClusky J, Davis M, Dahl K. A gap in patient tape storage and use practices puts patients at risk for cutaneous fungal infections. Am J Infect Control.

13 Darouiche, Rabih. "Surgical Site Infections." Infectious Disease Advisor, 20 Jan. 2019, https://www.infectiousdiseaseadvisor.com/home/decision-support-in-medicine/ hospital-infection-control/surgical-site-infections/.

3M and Peak are marks and/or registered marks of 3M. Unauthorized use prohibited. Please recycle. Printed in USA. @3M 2021. All rights reserved. US\_70-2011-8120-6