

Case Study: 3M™ Clarity™ Aligners

Class III open bite with skeletal asymmetry (surgery was declined).

Age: 41

Total number of aligners: 50 (dual arch)

Wear interval: Weekly

Treatment time: 16 months

Case courtesy of: Dr. Lisa Davison Powell, OH – USA

Initial



Final











Face at rest

Face smiling

Occlusal – maxillary



Occlusal – mandibular



Initial **Final** buccal - right anterior biting buccal - left

Retracted

Retracted

Retracted

CCL21 p3

Tx design – Initial











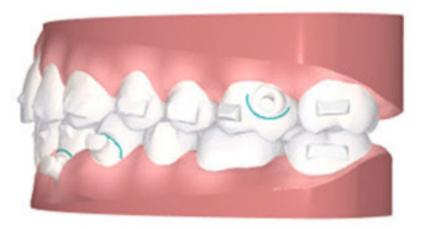


Movements ^

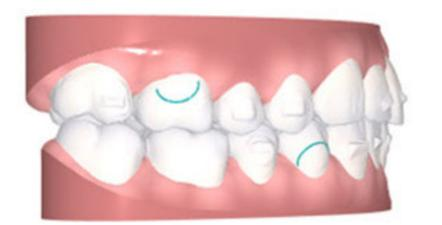
Simulated gingiva, root and tooth movements. Actual clinical results may vary.



Tx design – Final







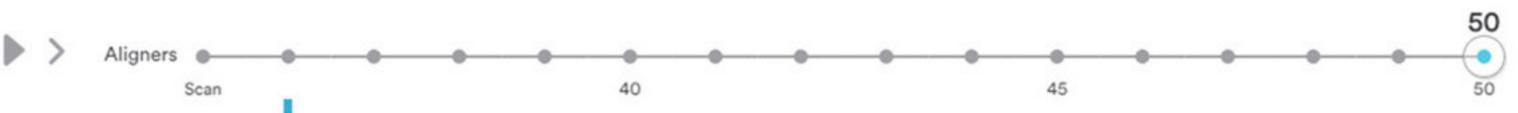






Movements ^

Simulated gingiva, root and tooth movements. Actual clinical results may vary.



Compare Stages

